
Annual report 2003







Contents	Profile of the Hupac Group	2
	Foreword	5
	Corporate Governance	6
	The 2003 business year	8
	Intermodal Services	11
	Information Technology	17
	Logistics	18
	Engineering	21
	Employees	23
	Consolidated financial statements	25
	Financial statements for Hupac Ltd	32

Profile of the Hupac Group

Hupac Ltd Chiasso

Parent company

Hupac Intermodal Ltd Chiasso Sales & Customer Service	Hupac Intermodal NV Rotterdam Sales & Customer Service	Hupac SpA Milano	Hupac GmbH Singen Sales & Customer Service
Traffic Management Terminal Management	Traffic Management Terminal Management	Terminal Management Railway Operating	Railway Operating
Fidia SpA Oleggio	Terminal Singen TSG GmbH, Singen	Termi Ltd Chiasso	Termi SpA Busto Arsizio
Terminal Management Warehousing	Terminal Management	Terminal Engineering Estate Management	Terminal Engineering Estate Management

Board of directors of Hupac Ltd

Name	Age	Position	Nationality	First nomination	Expiry of mandate
Dr. Hans-Jörg Bertschi	47	Chairman since 1993	Swiss	1987	2004
Daniel Nordmann	49	Deputy Chairman since 2001	Swiss	2001	2004
Theo Allemann	66	Member	Swiss	1999	2004
Dr. Thomas Baumgartner	50	Member	Italian	1990	2004
Thomas Hoyer	54	Member	German	1988	2004
Bruno Planzer	61	Member	Swiss	1989	2004
Peter Hafner	48	Secretary	Swiss	1999	2004

Management board of Hupac Group

Hupac Ltd

	Giorgio Pennacchi Engineerir Aldo Croci Information Techn Peter Hafner Finance & Adm.	ology	
Hupac Intermodal AG	Hupac Intermodal NV	Hupac SpA	Hupac GmbH
Bernhard Kunz Managing Director Peter Howald Deputy Managing Director	Jan Groeneveld Business Manager	Francesco Crivelli Managing Director	Rudi Mager Managing Director
Fidia SpA	Terminal Singen TSG GmbH	Termi AG	Termi SpA
Paolo Paracchini Delegate of the Board of Directors	Rudi Mager Managing Director Hans-Joachim Güntner (Stinnes) Managing Director	Peter Hafner Managing Director	Angelo Grassi Deputy Chairman

Bernhard Kunz Managing Director Peter Hafner Deputy Managing Director Peter Howald Intermodal Services Piero Solcà Logistics & QMS/EMS

Business Area

Shuttle Net

- ► Continental Services
- ▶ Maritime Inland Services 64 shuttle trains per day 376,850 road consignments 6.5 million net tonnes

Rolling Highway

8 trains per day 20,895 road consignments 0.4 million net tonnes

Resources

Rolling stock

2,947 rail wagons (loading areas)

Terminal management

Busto Arsizio

Oleggio

Milano Greco Pirelli

Desio

Novara RAlpin

Aarau

Basel

Chiasso

Singen

Ede

Information Technology

- ▶ Goal, integrated software solution for intermodal transport in Europe
- ► Cesar, customer information system connected with more than 130 terminals

Employees

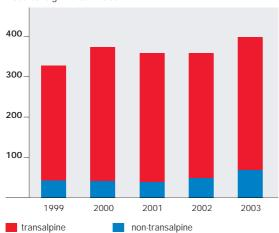
294

Financial result

Annual turnover CHF 301.1 (EUR 192.0) million Profit for the year CHF 5.9 (EUR 3.7) million Cash flow CHF 49.4 (EUR 31.4) million

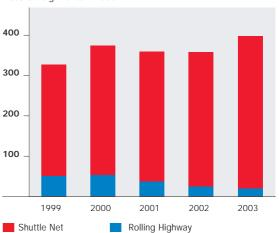
Traffic development by typology

Road consignments x 1000



Traffic development by business areas

Road consignments x 1000





Quality thanks to integrated production



In 2003 economic development was slow once again. Nevertheless, after two years with a one-digit transport growth rate Hupac succeeded last year to grow again by a two-digit rate of 13.3% in the core business Shuttle Net. Successful launching of new products in the market was the principal reason for this pleasant development. Thus Hupac again clearly increased its market share in the alpine transit compared to the road. Budgeted income targets were also reached.

The outstanding event in 2003 was the change in management. After 37 years of successful work as managing director, Theo Allemann handed over control of the Hupac Group to Bernhard Kunz in the middle of the year. I thank Theo Allemann for the long, wise and extremely successful guidance and development of Hupac since its establishment in 1967. I am delighted that he will stay with the company as a member of the board and perform special tasks. I wish Bernhard Kunz much success and satisfaction in his new job - there will be no lack of challenges!

In 2003 we have undertaken further steps with regard to the successful conversion of our strategy, which targets amongst other things the doubling of transport until 2007.

Firstly, Hupac again made investments of CHF 30.5 million in 2003. The rolling stock was extended by 159 car units, or by 6.3% respectively. Substantial means were used for the extension of the Busto terminal on the district grounds of Gallarate. This large site will start operation in the middle of 2005. Thus Hupac will provide in time the necessary terminal capacity for a clear growth in transport. Another important investment last year was the acquisition of diesel traction means for our Italian subsidiary, which is licensed as a railway company. This increases our possibilities in the Italian market.

Secondly, substantial efforts were made to improve performance quality. However, only for a few transports, quality agreements corresponding to the market could be arranged with the railways. Again, private railway companies are leading by example. Overall the quality based on the punctuality of the trains improved from 47% in 2002 to 53% in 2003. The medium-term goal, however, continues to be 95%: only if we succeed in running 95% of the trains on time, the targets for relocation from road to rail can be achieved efficiently.

And thirdly, in 2003 Hupac managed to come much closer to the strategic goal of traction being purchased in continuous performance responsibility by one party. The established railways have made considerable progress here toward the end of the year: SBB Cargo with starting railway operation in northern Italy, Railion with starting production on the Gotthard axis, and Trenitalia with setting up continuous alpine transit transports in co-operation with a German private railway company.

In January 2004 Hupac could launch together with partners Cemat and Kombiverkehr the first connection Germany-Italy with traction being in continuous performance responsibility of only one railway organisation - an important break-through with regard to achieving the set performance and quality targets in the future. From 2005 we expect to be able to run a large number of our shuttle trains in continuous performance responsibility with quality commitments corresponding to the market.

In this business report, in the section titled "Corporate Governance", the board of directors informs for the first time on important aspects of the Hupac management and the relationship with public authorities. We are convinced that this will clearly improve transparency for you as a shareholder. Transparency creates reliability and trust - probably the most important future capital for an organisation.

Over the next years Hupac will continue its efforts to make a sustainable transport system via the Alps possible. By continuing in this consistent way, we are convinced that we are able to keep and strengthen your trust as customer, partner and shareholder.

Dr. Hans-Jörg Bertschi Chairman

Chiasso, 14 May 2004

Corporate Governance

According to which principles and rules does the management of the Hupac Group act? Which focal points are set, so that the organisation can create values for the customers and stay competitive on the market? Below Hupac will answer these questions and inform on important events and decisions in the year under report.

Structure of the Hupac Group

At the end of 2003 the Hupac Group consisted of a total of nine companies (see page 2). The parent company Hupac Ltd is a mixed holding company. Main tasks are the management of the Group, the procurement and management of the rolling stock as well as the realisation of the holdings. The operational business covering all of Europe is led and operated by Hupac Intermodal Ltd. In Holland, Italy and Germany it is supported by companies of the Hupac Group based in Rotterdam, Milan and Singen. Fidia SpA and TSG GmbH are local operator companies of terminals and infrastructures complementing the operational business. Termi Ltd and Termi SpA finance, build and maintain terminals for the combined transport and are supported by public financial aids of Switzerland.

In October 2003 Trailstar NV was renamed Hupac Intermodal NV. The reason for renaming the 100% subsidiary of Hupac was the desire to achieve a uniform market appearance of the operational companies. Hupac Intermodal NV will continue the business of Trailstar NV in the same fashion.

Board of directors

The board of directors of Hupac Ltd consists of six members (see page 2). Due to the low number of members no committees are established. The term of office is three years; a re-election is possible. The age limit is set at 70 years.

According to statutes, shareholders of Hupac are primarily transport companies actively involved in the advancement of the combined freight transport. Thus the board of directors of Hupac consists mainly of owners or managing directors of such companies. With Germany and Italy important geographical markets are covered. In its current composition the board of directors represents more than two thirds of all shareholders' votes. The composition of the

board of directors of Hupac Intermodal Ltd and Termi Ltd is identical to that of Hupac Ltd.

Management of the Group

At the end of July 2003 Theo Allemann resigned after 37 years as managing director of the Hupac Group. The board of directors selected Bernhard Kunz as the new director of Hupac Ltd. Peter Hafner, head of Finance & Administration of the Hupac Group, was appointed deputy managing director of Hupac Ltd. Peter Howald, head of Intermodal Services of the Hupac Group, took over the position of deputy managing director of Hupac Intermodal Ltd.

Diagram 3 on page 2 summarises the management of the Hupac Group by end of the year under report. Theo Allemann is president of the board of directors of Hupac SpA, while Bernhard Kunz has taken over the tasks of the delegate of the board of directors at Hupac SpA and acts as a president of the board of directors at Fidia SpA and Hupac Intermodal NV. At Termi SpA Peter Hafner performs the function of president of the board of directors.

Organisation regulations

The organisation regulations of the Hupac Group regulate the constitution and adoption of resolutions as well as the tasks and responsibilities of the following organs: board of directors, presidency of the board of directors and management. The document applies not only to the parent company, but, in important questions, also to all companies of the Hupac Group.

Shareholders' rights

Each share represented in the general assembly constitutes the right to a vote. Article 695 OR remains reserved. The general assembly passes its resolutions and carries out its elections with absolute majority of the represented votes as far as the law permits.

Auditing place

The parent company Hupac Ltd, the Swiss subsidiaries as well as the accounts of the Group are examined by Pricewaterhouse-Coopers in Lugano. The management letter of the external auditors will be used as a work instrument for internal auditing. The recommendations of the external auditors are implemented by the management.

Capital structure

In the year under report Hupac Ltd held a share capital of more than CHF 20 million split into 20,000 registered shares with a nominal value of CHF 1,000 each. The last capital increase was accomplished in the year 1999 with over CHF 5 million. At the moment Hupac Ltd does not have a stock of own shares at disposal.

Public financial aids

One of the goals of Swiss transport policy is the relocation of the freight transit crossing the Alps from road to rail. On the one hand, means from oil taxes contribute to the financing of the terminal infrastructure, because the economy of transhipment facilities is not guaranteed with capital market financing. On the other hand, the operators in intermodal transport - in particular in the alpine transit - cannot cover the costs fully with market profits. Thanks to various laws the Federal Government therefore supports the providers of services in intermodal transport financially.

The following investment projects in terminal infrastructures of Termi Ltd and Termi SpA were financed primarily by the Federal Government:

- ► Terminal Busto Arsizio (completed)
- ► Track connection Gallarate (completed)
- ► Terminal Singen (partly completed)
- ► Extension of the Busto Arsizio terminal on the district grounds of Gallarate and Busto Arsizio (under construction).

Over the next years the Federal Government wants to reduce the operating contributions per consignment kilometre annually, in order to be able to relocate increasingly more transports with these saved amounts. In the year under report the average supporting measures per consignment kilometre of the Rolling Highway were nearly four times larger than those of the Shuttle Net (unaccompanied combined transport). At the Rolling Highway this is in part due to higher maintenance costs and the slump in consignments caused by construction work in the Monte Olimpino II tunnel.

Risk management

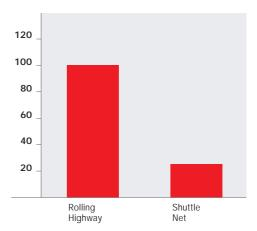
In the year under report the board of directors dealt with risk management as a central component of the Corporate Governance.

Thanks to internal and external analyses, five important operational risks have been identified, as well as IT-related and economicadministrative risks e.g. debtor loans outstandings. These are investigated in the framework of a preventive general observation and decreased with target-oriented measures.

Information policy

The Hupac Group aims to have an open information policy towards all shareholders. Hupac supports open dialogue and active communication with customers, employees, shareholders, suppliers, the media, the state and other partners. Furthermore, the investor relations particularly are being developed. In future shareholders are to be informed every six months on the course of business and regularly on major events.

Supporting measures for Shuttle Net and Rolling Highway (per consignment/km, indexed; Rollingh Highway = 100)



Repayment of public financial aids: indicative cash flow burden per year values in 1000 CHF

Years	2003 - 2005	2006	2007 - 2017	2018 - 2026	2027 - 2030	2031 - 2035	2036 - 2041	2003-2041 Total
Loan repayment	263	2'496	3'849 3'849	3′586 3′586	2′551 2′551	2′020	317	100′105
Interests			352 - 919	221 - 835	32 - 127			12'063
Total	263	2′496	4′201 - 4′768	3′807 - 4′421	2′583 - 2′678	2′020	317	112′168

The 2003 business year

The Hupac Group closed the financial year 2003 with a pleasing transport development. Approximately 398,000 truck consignments were transported by rail. That corresponds to an increase of 11.0% in relation to the year before.

The two-digit volume growth brings Hupac back on course for achieving the desired doubling of transport until 2007. Even better results could have been achieved with trouble-free operation. However, repair works lasting months of the Monte Olimpino II tunnel near Como impeded further transport development.

Here the management of Hupac would like to take the opportunity to thank customers and employees, railways, authorities and UIRR partners - especially Cemat and Kombiverkehr - for their dedicated co-operation.

Transport development

In the business area Shuttle Net (unaccompanied combined transport) Hupac increased the volume by 13.3% to 376,850 consignments. The market sector Shuttle Net transalpine with the segments Transit transport, Import/export Switzerland and Domestic transport Switzerland increased by 8.8% to 307,963 consignments. The non-transalpine transport with the segments Import/export Switzerland and Rest of Europe could be increased by 38.9% to 68,887 consignments.

Numerous new products contributed to this positive course of business, the most impor-

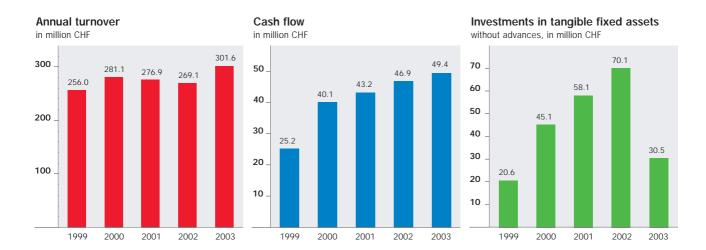
tant being the development of the Benelux transport with many new departures. The investments of the past years into establishing the maritime transport have now also paid off. Particularly on the Benelux-Switzerland axis this transport could be increased drastically. In Germany the Shuttle Net was extended by the connections between Ludwigshafen-Brescia and Ludwigshafen-Leipzig/Buna/Schwarzheide with further connection possibilities to Italy.

The business area Rolling Highway was strongly impeded by the infrastructure problems of the Monte Olimpino II tunnel. With a total of 20,895 consignments the volume receded by 19.1% compared to 2002.

Partners

We want to offer our customers a high performance transport network with a high offer density and a competitive cost-performance ratio. Therefore the linking-up of the partner networks on the North-South axis is still of the highest priority. In Germany Hupac co-operates with Kombiverkehr and in Italy with Cemat. The transport networks are increasingly interconnected by gateway terminals. The websupported customer information system Cesar serves as a common platform of the European combined transport operators and enables continuous consignment tracking via one interface only.

Close co-operation exists also with the railways, which take over the traction of our trains. In the year under report traction per-



formances were assigned not only to the large railway organisations emerging from the traditional state railways but also to new private railway companies. These first experiences were throughout positive. Hupac appreciates that the competition in European rail transport progresses and contributes to the improvement of traction quality.

Outlook for 2004

Despite the still rather reserved economic forecasts Hupac has a positive outlook for the financial year 2004. Further new products are in preparation. The investments in the rolling stock will continue according to plan, so that the wagon fleet can be adapted to rising market demands and changing requirements.

The new frame conditions in the railway sector suggest that the cost-performance ratio of the traction will improve in coming years. Hupac supports its partners in the realisation of a continuous performance responsibility from Northern Europe to Italy. Transnational production by one party gives the railways the necessary responsibility and facilitates the implementation of measures promoting quality.

Highlights

January Start of construction work to extend the Busto Arsizio terminal on the district ground of Gallarate

March Ordering of 60 ultra low-loader wagons for the Rolling Highway, suitable for the transport of trucks with a corner height of up to 4 meters on the Gotthard line

June Start of empty wagon transport Busto-Chiasso with traction by Hupac SpA

August Hand-over of the management of the Hupac Group, with Bernhard Kunz as managing director of Hupac Ltd, Peter Hafner as deputy managing director of Hupac Ltd, and Peter Howald as deputy managing director of Hupac Intermodal Ltd

October Renaming of Trailstar NV to Hupac Intermodal NV

Transport volumes 2003

		Road cons	Road consignments		Net weight i	Net weight in tonnes	
		2003	2002	%	2003	2002	%
Shuttle Net	Transalpine						
	Transit	285′807	260′402	9.8	5′181′000	4'661'000	11.2
	Import/export CH	15′410	15′746	-2.1	262'000	282'000	-7.1
	National CH	6′746	6′783	-0.5	82'000	88'000	-6.8
	Total	307′963	282′931	8.8	5′525′000	5′031′000	9.8
	Non-transalpine						
	Import/export CH	50′198	34'279	46.4	721′000	490'000	47.1
	Rest of Europe	18′689	15′331	21.9	271′000	203′000	33.5
	Total	68′887	49′610	38.9	992′000	693'000	43.1
	Total	376′850	332′541	13.3	6′517′000	5′724′000	13.9
Rolling Highway		20′895	25′834	-19.1	400'000	495′000	-19.2
Total transport volume		397′745	358′375	11.0	6′917′000	6′219′000	11.2

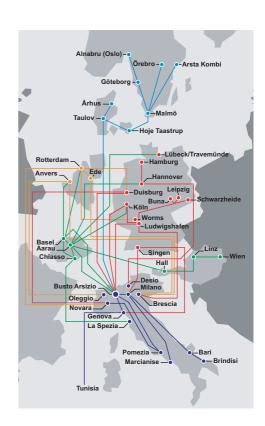
2003 has been introduced a new computation in transalpine traffic. The figures of the previous year were adapted accordingly.



Intermodal Services

Shuttle Net

More than 60 daily shuttle trains of Hupac are in operation throughout Europe. They transport containers, swap bodies and semitrailers on behalf of hauliers, carriers and shipping companies. In the continental traffic the transport from terminal to terminal takes place between the large European economic zones. The goal is the bundling of transports to efficient, high performance line transports. The emphasis lies on north-south-north connections through Switzerland. Via gateway terminals peripheral economic zones can be connected to the Shuttle Net. In the maritime traffic Hupac provides a complete performance offer for inland transports to/from the large European ports, including road trucking, ferry services and customs clearance. Modern IT solutions ensure reliable tracking & tracing of the transports as well as real time information in case of traffic irregularities.



Shuttle trains per day

Germany-Italy ≒	29
Benelux-Italy ≒	12
Scandinavia-Italy ≒	4
Switzerland-Europe ≒	8
Switzerland national ≒	4
Rest of Europe ≒	7

Rolling Highway

The Rolling Highway offers a safe, easily accessible rail alternative to hauliers for transports through Switzerland. Eight trains run daily between terminals in the German and Italian and/or Swiss border area over the Gotthard line. They carry complete trucks up to a corner height of 3.80 m. Starting from march 2004 special low-loader wagons carry trucks with a corner height of up to 4 metres. The drivers travel along in a separate sleeping car and enjoy their mandatory rest period while travelling. The Rolling Highway guarantees a clear run irrespective of the weather. Customs formalities do not apply on the lines between Germany and Italy.



Trains per day

. ,	
Lugano-Basel ≒	2
Lugano-Freiburg i.B. ≒	2
Singen-Milano ≒	Δ

Shuttle Net

With a volume of 376,850 road consignments Hupac registered an increase of 13.3% in the business sector Shuttle Net. Thanks to the introduction of new products and the further development of maritime transport, non-transalpine transport grew by 38.9%. The development of the transalpine transport was distinctly handicapped by infrastructure problems of the Monte Olimpino II tunnel, which strongly affected the course of operation until September 2003. Nevertheless, the volume could be increased by 8.8%.

Mainly responsible for this growth were the Benelux transport with an additional connection Rotterdam-Novara for the transport of 4-meter-semitrailers as well as the new connections Rotterdam-Worms and Antwerp-Brescia. Transport in Germany was extended by the connections Ludwigshafen-Brescia and Ludwigshafen-Leipzig/Buna/Schwarzheide with further connection possibilities to Italy.

In the year under report the business sector Maritime Inland Services registered a transport volume of 46,000 TEU, which corresponds to an increase of 32%. A substantial component of this success is the positive development of seaport transport between Antwerp and Switzerland. Due to the low water levels of the Rhine the autumn business in particular was characterised by a strong transport demand. In co-operation with the participating railways Hupac could deal with the additional transport without considerable problems.

At the same time transport to and from the Mediterranean ports Genoa and La Spezia was developed further. The Medgate Shuttle between Genova VTE and Busto, launched in autumn 2002, developed according to plan. The goal is the establishment of a maritime network across Europe via the north Italian hub terminals in co-operation with Cemat.

Highlights

January Commencement of business relations with Swiss Groupement Fer and start of the shuttle train Antwerp-Basel/Aarau

January Relocation of the trains Antwerp-Oleggio with Free Access traction via Germany

July Opening of a 4-meter-corridor Rotter-dam-Novara via Lötschberg-Simplon, enabling loading of semitrailers P400

September Start of the Free Access train Ludwigshafen-Leipzig/Buna/Schwarzheide with traction by Rail4Chem

September Conclusion of quality contracts with Free Access providers

October Start of the connection Antwerp-Schwarzheide in the framework of an existing train system

November Start of the Free Access train Rotterdam-Worms with traction by Rail4Chem

Transalpine transit transport

The transalpine transit transport represents the core business of Hupac. With a rise from 260,402 to 285,267 consignments an increase of 9.8% was achieved. Below we briefly outline the development of the individual market segments.

Scandinavia-Italy The volume of Scandinavia transport could be extended by new acquisitions to Denmark. The bad quality of the rail traction - in the autumn also on the German railway network - impaired the Sweden transport via the hub in Taulov and affected the development of the market segment negatively. The planned fourth train departure of Busto could not be realised for the reasons mentioned.

Northern Germany-Italy In the financial year 2003 the shuttle connection Hamburg/ Hanover-Desio was again strongly impeded by repair works on the Monte Olimpino II tunnel. Only single-track operation was possible until spring and dual-track operation without problems only from September. Thus transport of semitrailers in this period was impossible. Nevertheless, the transport volume level of the previous year could be maintained.

Rhine/Ruhr-Italy The redirection of the earlier connection Cologne-Pomezia to Brescia, having

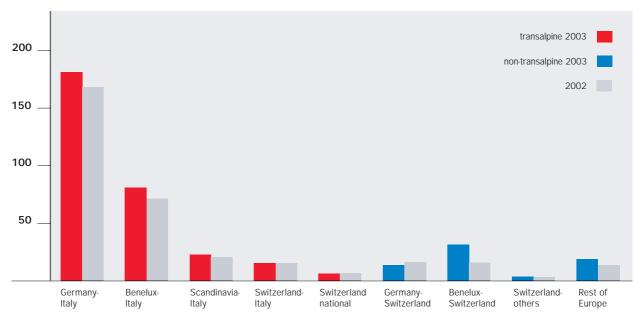
taken place in the autumn of 2002, proved successful. The shuttle Cologne-Brescia, operating four times a week, opens up the area east of Milan. However the repair works of the Monte Olimpino II tunnel prevented a faster development here too. The transport volume of the segment could be slightly increased by new acquisitions.

Rhine/Main-Italy The connection Ludwigshafen-Busto was characterised by a strong demand in transport. The weekly departures were increased by two trains to 48 trains. In order to connect the area Rhine/Main with the region east of Milan, the terminal Ludwigshafen was linked with the shuttle train Cologne-Brescia. The Free Access connection Ludwigshafen-Leipzig/Buna/Schwarzheide, newly introduced in September 2003, connects the marketing area Central Germany via the gateway Ludwigshafen with Lombardy.

South Germany-Italy The shuttle Singen-Milan Certosa, the core connection of this market segment, was strongly impeded by the repair works in the Monte Olimpino II tunnel. Transport of certain semitrailers was no longer possible. Thanks to the good co-operation with customers and SBB Cargo an alternative via terminal Chiasso could be offered. With this initiative the transport volume level of the previous year could be maintained.

Development of the Shuttle Net market segments

Road consignments x 1000



Netherlands-Italy In order to meet the strong demand in transport, Hupac increased the weekly departures Rotterdam-Brescia by two trains to twelve trains per week. The connection Rotterdam-Novara was also extended from 30 to 34 departures per week. New is, that these additional trains are led via Bern-Lötschberg-Simplon-Domodossola, which allows the transport of semitrailers with the profile P400 via Switzerland. This measure increased the market potential significantly and caused animated demand.

Belgium-Italy Since the beginning of 2003 the 18 weekly trains of the Belgium-Italy transport are running with the help of a Free Access performance via Germany. This measure succeeded in lastingly improving railway quality and in attracting numerous new customers.

Transalpine Import/export Switzerland

A qualitative improvement was achieved with a revised timetable position of the train Aarau-Busto, thus maintaining the transport volume of this connection. As a consequence of changed market conditions, the traffic directed to Pomezia slightly decreased. The transalpine import/export traffic closed overall with -2.1%.

Transalpine Domestic transport Switzerland

Thanks to the top quality of the connection Stabio-Aarau Hupac increased transport for this connection. Especially here, due to the good co-operation of all partners involved, it could be proven that the railway represents a genuine alternative for extremely time-critical products such as fruits and vegetables. The connections Basel-Chiasso and Aarau-Chiasso, however, had to concede strong losses, so that the transalpine domestic transport closed overall with -0.5%.

Non-transalpine Import/export Switzerland

With an increase of 46.4% non-transalpine import/export transport could be increased notably. Mainly responsible for this was the new shuttle connection Belgium-Switzerland for the maritime transport.

Non-transalpine Rest of Europe

In autumn 2003 Hupac launched numerous new products in the transport segment "Rest of Europe". In September a new Free Access connection Ludwigshafen-Leipzig/Buna/ Schwarzheide with three weekly departures per direction was started. In November - also in the Free Access - the new shuttle connection Rotterdam-Worms with departures on workdays in each direction followed. Also in November, the connection Antwerp-Schwarzheide was started in the framework of an existing train concept. The transport segment Netherlands-Austria however was regressive. The overall volume increase of the transport "Rest of Europe" was 21.9%.



Rolling Highway

The segment Rolling Highway was strongly impaired in the year under report by infrastructure problems. Until May the trains of the connection Singen-Milan could not operate because of the closure of the Monte Olimpino II tunnel. Consequently Hupac had to accept a strong offer reduction and a drift of customers.

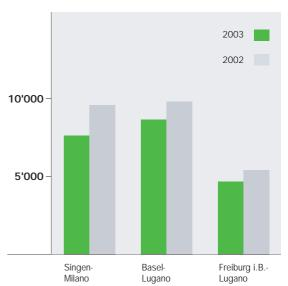
The transport volume of the Rolling Highway on the Gotthard line amounted to a total of 20,895 trucks, which corresponds to a decrease of 19.1% in relation to the previous year. After numerous difficulties in the first half of the year Hupac could make up lost ground in the latter half and exceed the monthly volumes of the previous year again from October.

For the year 2004 expectations are positive. From March approximately 60 innovative ultra low-loader wagons will start operation on the Lugano-Basel line. They allow the transport of 4-meter-semitrailers, thus tapping new market potential.



Development of transport lines

Road consignments





Information Technology

Information systems are a key factor in the quality of the service provided to customers. Goal - Global Oriented Application for Logistics - is an integrated software which coordinates intermodal transport, from booking to billing, handling information in real time. Created by Hupac and developed with Cemat, Goal is today the most widely used system for intermodal transport management in Europe.

In 2003 Goal was brought into use with new functions of support for maritime transport. The aim is to provide both customers and the Hupac organisation with secure and reliable information throughout transport, from arrival of the ship to processing of customs procedures and movement from the port to the terminal. Goal handles information and also allows suppliers of these services access to the system. Continuous and automatic exchange of information between the Hupac information system and the port terminal systems is also guaranteed.

Another essential aspect is billing of the services which are corollary to the Hupac rail service. The customer receives a clear and detailed invoice which includes both the terminal-terminal rail service and the services carried out to and from the port.

Cesar, the Hupac information system for customers, has also been implemented with the specific functions for maritime transport. Cesar supplies tracking & tracing and booking functions and information on transport problems. The system receives information in real time from the information systems of Hupac, Cemat, Kombiverkehr and Novatrans.

Cesar was introduced on a large scale with European customers in 2003. The system handles information on approximately 60,000 consignments a week, based at over 130 terminals in Europe with approximately 230,000 transport reports. Cesar's current 200 customers are able to monitor every phase of their traffic.

The consortium of intermodal operators who support Cesar plan to set up in 2004 a special company for management of the Cesar system, with developments to support new and interesting functions for combined traffic customers and constant quality improvements. The aim is to extend use of this tool to customers as well as the adoption by other combined traffic operators, thus making an increasing amount of information available to customers.



Logistics

Rail traction

Deregulation of European rail transport has gained ground to a certain extent in recent years, above all as regards intermodal transport. Thanks to new organisational features linked to full interoperability of means of transport, greater competitiveness of rail traffic can be achieved. Hupac monitors and cooperates closely in these innovative projects which encourage healthy competition with high productivity.

In line with its strategy as intermodal operator, Hupac will continue to outsource train traction. We are certain that the climate of competition introduced by deregulation and transfrontier production with single responsibility implemented by the larger rail companies will have a positive impact on the quality of traction.

Nevertheless the Hupac group is able to handle traction of trains independently via the German Hupac GmbH and Italy's Hupac SpA which hold a railway licence and a small fleet of locomotives. In 2003 a service was started up for the traction of empty wagons between Busto Arsizio and Chiasso. The train travels twice a week and allows fast and accurate transit of the wagons requiring maintenance or servicing. The serviced wagons are then returned to the production flow via the

Chiasso-Busto return train. The regular flow of these wagons and hence their productivity, with fewer days of service non-availability, has already achieved excellent results.

Deregulation of the railway market has seen the arrival of some new firms with features of extremely high flexibility and dynamism. With one of these new players, Rail4Chem, in autumn 2003, together with various partners, we introduced the following Free Access products:

- ► Ludwigshafen-Leipzig/Buna/Schwarzheide
- ► Antwerp-Buna/Schwarzheide
- ▶ Rotterdam-Worms.

Terminals

The need for constant improvements to our products forces us to review our working processes regularly. The most important link in the process, the terminal, is therefore constantly matched up to the aims of productivity, economics and flexibility, with careful management of all safety-related issues. Thanks to support from our personnel and the resources available we play out this game each day.

At Busto Arsizio the investments made during the previous year - new gantry cranes and shunting locomotives - have improved service quality and productivity. The reduction in time



for collection and consignment of the vehicle confirms the efficacy of our economic efforts. We can also handle, and relatively seamlessly, the needs of the site for extension of the Busto terminal on the district grounds of Gallarate. Careful planning limits the inconvenience caused to our customers by these major works to a minimum.

At the Aarau terminal automation of the working processes has been considerably enhanced by installing computer equipment with radio frequency for optimal communication with the crane trucks. Our crane drivers have availability in real time of all the necessary information via a terminal video connected to our software application Goal.

Acquiring important traffic of shipping containers between Basel/Aarau and Antwerp is handled with considerable skill and flexibility by staff working on site. Perfect synchronism of our various sectors and of our partners allows excellent productivity results to be obtained even on small terminal surface areas.

Puncuality of trains

The quality of the railway traction will continue to be an important factor for the attractiveness of the freight transport and is therefore of central importance for the future market chances of combined transport. Hupac strives to achieve the quality goal of a punctuality rate of 95%.

A pleasant quality improvement could be recorded from January to October of the year under report. In certain periods a punctuality rate of over 75% was achieved. This was mainly due to the accomplished infrastructure improvements and the demand-oriented resource planning of the railways. Unfortunately we had to concede a reduction in quality in the last quarter once again. Reason for this were strikes in Italy and capacity bottlenecks in Germany as a consequence of the low water levels of the Rhine, which strongly obstructed the inland transport on water and pushed many consignments into the railway system.

The average punctuality of our trains rose by approximately 6%. On the Germany-Italy line a quality monitoring system was introduced allowing a reliable measurement of punctuality. Thus, future quality contracts with the railways are provided with a safe and neutral base.





Engineering

Rolling stock

Hupac has a broad pallet of innovative wagons for the Shuttle Net lines and the Rolling Highway. With more than 2,900 units the wagon fleet offers numerous advantages to the customers.

Shuttle Net

- ► Container flat wagon: additional loading capacity by optimisation of dead weight
- Pocket wagon: designed for heavy goods and volume-optimised trailers of today's generation
- ► Mega II: suitable for high cube containers, swap bodies, trailers and megatrailers.

Rolling Highway

- ▶ Transportation of trucks up to 44 t
- ► From 2004 transportation of trucks with a corner height of 4 meters on the Gotthard line
- ▶ Comfortable sleeping cars for truck drivers.

With the latest wagons Hupac meets the requirements for noise protection. Approximately 50% of the wagons are equipped with noise-reducing plastic soles. Preventive and controlled maintenance improves the availability of the wagons. Continuous development of the components and technical quality controls are to increase the operational performance of the wagons in the future.

In 2003 Hupac ordered 60 wagons for the Rolling Highway. They will be delivered during the year 2004. With these wagons Hupac can offer transportation of trucks with a corner height of 4 meters on the Gotthard line for the first time. The acquisition of further rolling stock for the Shuttle Net is intended for 2004.

Extension of the terminal Busto Arsizio

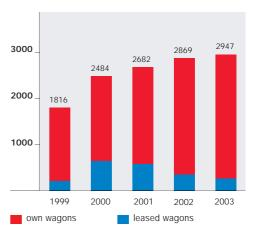
In January 2003 the construction work of the extension of the Busto Arsizio terminal on the district ground of Gallarate started. All the planning and management is performed by the subsidiaries Termi Ltd and Termi SpA. The terminal is built on an area of 134,000 m², of which 115,000 m² are intended for tracks, loading equipment and internal roadways, while 19,000 m² will be planted with greenery. As a measure of compensation an area of 128,000 m² outside the terminal is reforested and ecologically qualified.

In the course of the year under report a geotechnical preparation of the area was carried out. The internal drainage system with return basins for rainwater and the circular water pipeline of the fire-extinguishing system were built. As a groundwater protection measure all permeable surfaces were sealed. The crane tracks were built, and the lighting masts were erected.

The completion of the construction work is intended for July 2005. The terminal will start operation with two crane modules each on three tracks and a total of five gantry cranes. Initially the capacity will be limited to eight pairs of trains per day.

A maintenance workshop for rolling stock is to be developed alongside today's terminal Busto. The close proximity of the site to the terminal will allow high time and cost savings for maintenance and repair of the rolling stock.

Rolling stock





Employees

With the continuous growth of the organisation and the mounting requirements on the part of the customers, the demands on our employees increase.

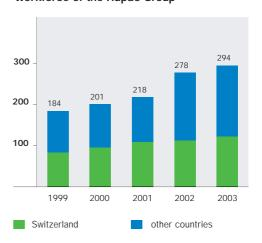
At the end of the financial year 2003, 294 employees were working for the Hupac Group. Of these, 116 are employed at Hupac Intermodal Ltd in Switzerland, 152 at Hupac SpA and Fidia SpA in Italy, and 26 employees are working for the subsidiaries in Germany and Benelux.

The rapidly changing frame conditions require from our employees highest flexibility and motivation. Continuous basic and advanced education by internal and external training are indispensable components of the organisation strategy. Of highest priority is our confidence in the daily handling of the loading units entrusted to us. Preventive training of the operational staff in the terminals reduces hazard potential.

The speed in the development of new products increasingly becomes the success factor for companies involved in a highly dynamic environment such as the intermodal transport. In December 2003 Hupac Intermodal Ltd established a new project organisation in order to be even closer to the market and to advise customers even better when developing new projects. The goal hereby is to achieve an improvement of the market introduction times of new products.

Infrastructure bottlenecks, which we unfortunately had to fight again in the financial year 2003, as well as irregularities in the operational business have required a maximum of flexibility and commitment from our entire staff. The management would like to express its gratitude to all employees. Flexibility, self-initiative and team spirit have contributed decisively to the fact that the business goal could be achieved under conditions that were not always favourable.

Workforce of the Hupac Group





Consolidated financial statements

Consolidated income statement 2003 and 2002

Amounts in 1 000 CHF	2003	2002
Revenues from supplies and services	301 591	269 083
Net cost of the services	(217 143)	(189 141)
Gross profit	84 448	79 942
Payroll expenses	(22 041)	(19 868)
General expenses	(10 389)	(10 578)
Depreciation and provisions	(43 509)	(41 340)
Gains from disposal of fixed assets	420	522
Losses from disposal of fixed assets	(116)	(271)
Operating profit	8 813	8 407
Financial income	220	323
Financial expenses	(1 813)	(2 385)
Result from associates	994	616
Foreign exchange differences	(195)	(151)
Profit before extraordinary items	8 019	6 810
Non-operating income	306	370
Non-operating expenses	(50)	0
Extraordinary income	733	387
Extraordinary expenses	(611)	(154)
Profit before taxes	8 397	7 413
Taxes	(2 373)	(1 821)
Profit before minority interest	6 024	5 592
Minority interest	(64)	(58)
Group profit	5 960	5 534

Consolidated balance sheet at 31 December 2003 and 2002

n 1 000 CHF 31.12.2003 31.12.2002 Amounts in 1 000 CHF	31.12.2003	31.12.2002
TS LIABILITIES AND SHAREHOL	DERS' EC	UITY
INT ASSETS LIABILITIES		
Short-term liabilities		
Short-term financial debts	6 649	0
Account payables from supplies		
and services	33 875	33 840
- third parties	33 803	33 165
- shareholders	72	675
Other short-term debts	3 190	28 834
Accrued expenses	37 658	30 982
unds 32 409 18 800 <u>Short-term provisions</u>	9 305	2 743
ibles from supplies <u>Total short-term liabilities</u>	90 677	96 399
vices 45 635 34 947		
rties 45 191 34 947 Long-term liabilities		
lders 444 0 Long-term debts	131 244	111 962
eceivables 8 454 8 338 Long-term provisions	33 019	26 312
1 205 1 094 <u>Deferred tax liabilities</u>	3 014	3 065
d income 4 632 3 578 Total long-term liabilities	167 277	141 339
irrent assets 92 335 66 757 Total liabilities	257 954	237 738
Minority interests	1 079	960
ASSETS SHAREHOLDERS' EQUITY		
al fixed assets 20 216 18 314		
ents 18 131 16 092		
s and other financial assets 409 504		
d tax assets 1 676 1 718		
e fixed assets 197 557 198 467		
e to suppliers 14 175 9 199		
al equipment 10 904 14 417		
stock 81 761 97 367 Share capital	20 000	20 000
on third parties' lands 2 012 2 124 Capital reserves	2 169	2 169
ls, buildings and land 85 967 73 107 Rertained earnings	24 825	20 891
ingible fixed assets 2 738 2 253 Translation difference	(470)	(2 153)
ole fixed assets 1 409 1 601 Group profit	5 960	5 534
ted assets 219 182 218 382 Total shareholders' equity	52 484	46 441
Total liabilities and		
	311 517	285 139
		311 517

Consolidated Cash-flow statement 2003 and 2002

Amounts in 1 000 CHF	2003	2002
Group profit	5 960	5 534
Depreciation of tangible assets	36 156	40 091
Depreciation of intangible assets	474	368
Increase of provisions	7 127	880
Release of provisions	(139)	(460)
Gain from sale of tangible assets	(304)	(251)
Foreign exchange differences	(4 212)	164
Income from associated companies	(994)	(616)
Minority interests	120	(157)
Increase of receivables	(11 346)	(5 521)
Increase of inventories	(41)	(105)
Variation of short-term payables	(6 123)	9 980
Cash flows from operating activities	26 678	49 907
Purchase of tangible assets	(39 530)	(63 331)
Proceeds from sale of tangible assets	8 658	3 274
Purchase of intangible assets	(260)	(759)
Proceeds from sale of intangible assets	0	420
Purchase of investments	(128)	(1 674)
Cash flows from investing activities	(31 260)	(62 070)
Increase of long-term loans	19 430	15 843
Dividends payment	(1 600)	(1 600)
Cash flows from financing activities	17 830	14 243
Variation	13 248	2 080
variation	10 2 10	2 000
Cash at beginning of the year	18 800	16 711
Foreign exchange differences on cash	361	9
Cash at end of the year	32 409	18 800

Notes to the consolidated financial statements 2003

Accounting policies

Consolidation principles

The consolidated financial statements of Hupac Ltd have been prepared using the purchase price system, in line with the following principles and in accordance with the provisions of Swiss company law.

The consolidated financial statements of Hupac Ltd are based on the individual annual accounts of the Group's foreign subsidiaries, which have been prepared in accordance with uniform, generally accepted accounting and valuation principles, as well as on the statutory financial statements of the Swiss subsidiaries.

Consolidated companies

The consolidated financial statements include the annual results of Hupac Ltd and its Swiss and foreign subsidiary companies in which the parent company has a direct or indirect

shareholding of at least 50%, has the voting majority and exercises a predominant influence on the conduct of the company.

Associated companies in which the parent company has more than 20% but less than 50% of the voting rights are consolidated using the equity method. Pro rata consolidation was used for joint ventures. Interests of minor significance were not included in the consolidation.

Method of consolidation

Assets and liabilities as well as revenue and expenditure of the consolidated companies are included in full. The purchase method is used for capital consolidation. This involves capitalizing – as goodwill from acquisitions – the difference between the purchase price of a company and the

fair market value of the net assets thus acquired, which is amortized on a straight-line basis within five years, at the most.

All balances, transactions and unrealized profits existing between Group companies are eliminated during the consolidation process. Dividends paid by consolidated companies are set off and allocated to the reserves. Minority shareholders' share of equity and profits appear separately on the balance sheet and income statement, respectively.

Pro rata consolidation was used for the 50% interest in Terminal Singen TSG GmbH.

The following companies were fully or pro rata consolidated:

Company		Share or	Intere	ests as %
		company capital	31.12.2003	31.12.2002
Hupac Ltd, Chiasso	CHF	20 000 000		
Hupac Intermodal Ltd, Chiasso	CHF	250 000	100.00	100.00
Hupac SpA, Milan	EUR	2 040 000	93.93	93.93
Sub-interests of Hupac SpA, Milan:				
- Fidia SpA, Oleggio	EUR	260 000	3.00	3.00
Hupac GmbH, Singen	EUR	210 000	100.00	100.00
Termi Ltd, Chiasso	CHF	500 000	80.00	80.00
Sub-interests of Termi Ltd, Chiasso:				
- Termi SpA, Busto Arsizio	EUR	2 000 000	95.00	95.00
Termi SpA, Busto Arsizio	EUR	2 000 000	5.00	5.00
Fidia SpA, Oleggio	EUR	260 000	97.00	97.00
Hupac Intermodal NV, Rotterdam	EUR	200 000	100.00	100.00
Terminal Singen TSG GmbH, Singen	FUR	260 000	50.00	50.00

The following companies were consolidated using the equity method:

Registered in	Interests as %	
	31.12.2003	31.12.2002
Milan (Italy)	34.26	34.26
Boom (Belgium)	40.00	40.00
Berne (Switzerland)	30.00	30.00
Singen (Germany)	25.00	25.00
	Boom (Belgium) Berne (Switzerland)	Milan (Italy) 31.12.2003 Boom (Belgium) 40.00 Berne (Switzerland) 30.00

Conversion and transactions in foreign currencies

Transactions in foreign currencies by subsidiaries are converted and booked using the rate of exchange prevailing at the time of the transaction. Exchange rate differences are included in the income statement. Foreign currency balances at the end of the year are converted at the respective year-end exchange rate. Any resulting exchange gains are included in the income statement. A provision is made for unrealized exchange gains.

In the consolidated financial statements the assets and liabilities of foreign subsidiaries are converted into Swiss francs using the year-end exchange rate. The mean average exchange rate for the respective year

is used to convert the income statement. Any translation differences resulting from converting the balance sheet at year-end exchange rates and the income statement at mean average exchange rates are credited or debited to equity under "Translation differences" and thus do not affect profit.

Revenues from supplies and services

Turnover resulting from supplies and services is booked at the time of performance. Turnover is shown without VAT and after deduction of any discounts and price reductions granted to customers.

Revenues from supplies and services comprises sales to customers, UIRR companies and third parties for

services performed on the transport network of Hupac, as well as for the hiring-out of wagons outside this transport network, logistics services and miscellaneous.

Cost of supplies and services

The cost of supplies and services is made up of the charges invoiced to Hupac for the provision of the necessary supplies and services (including freight charges, leasing of wagons, maintenance, terminal charges, operational insurance premiums and miscellaneous) for achieving the turnover with customers, UIRR companies and third parties. State contributions towards the charges invoiced by third parties are booked as reductions in expenses.

Table of currency conversion

	Baland	ce sheet	Income	statement
	31.12.2003	31.12.2002	2003	2002
CHF/EUR	1.5706	1.4762	1.5210	1.4670

Shareholders' equity movements

Amounts in 1 000 CHF	Share	Capital	Retained	Translation	Total	Minority
	capital	reserves	earnings	differences		interests
Balance at 1 January 2002	20 000	2 169	22 538	(2 212)	42 495	1 117
Translation differences				(18)	(18)	(2)
Translation differences of						
associated companies				77	77	
Acquisition of minority holdings					0	(259)
Increased minority holdings						
resulting from mergers			(46)		(46)	46
Adjustments to shareholders'						
equity			(1)		(1)	
Parent company dividend			(1 600)		(1 600)	
Consolidated profits 2002			5 534		5 534	58_
Balance at 31 December 2002	20 000	2 169	26 425	(2 153)	46 441	960
Translation differences				765	765	55_
Translation differences of						
associated companies				918	918	
Parent company dividend			(1 600)		(1 600)	
Consolidated profits 2003			5 960		5 960	64_
Balance at 31 December 2003	20 000	2 169	30 785	(470)	52 484	1 079

Other information in accordance with legal requirements

Amounts in 1 000 CHF	31.12.2003	31.12.2002
1. Guarantees, other indemnities and		
assets pledged in favour of third parties	4 722	4 438
2. Pledges on assets to secure own liabilities	87 326	58 900
3. Leasing commitments not recorded in the balance sheet	247	784
The indicated amount includes all future commitments arising from		
existing leasing contracts, including interest and expenses.		
4. Fire insurance value of tangible fixed assets	148 059	127 266

Report of the Group Auditors to the General Meeting on the Consolidated Financial Statements 2003

As auditors of the group, we have audited the consolidated financial statements (balance sheet, income statement and notes) of Hupac SA for the year ended 31 December 2003.

These consolidated financial statements are the responsibility of the board of directors. Our responsibility is to express an opinion on these consolidated financial statements based on our audit. We confirm that we meet the legal requirements concerning professional qualification and independence.

Our audit was conducted in accordance with auditing standards promulga-

ted by the Swiss profession, which require that an audit be planned and performed to obtain reasonable assurance about whether the consolidated financial statements are free from material misstatement. We have examined on a test basis evidence supporting the amounts and disclosures in the consolidated financial statements. We have also assessed the accounting principles used, significant estimates made and the overall consolidated financial statement presentation. We believe that our audit provides a reasonable basis for our opinion.

In our opinion, the consolidated financial statements comply with Swiss law and the consolidation and valuation principles as set out in the notes.

We recommend that the consolidated financial statements submitted to you be approved.

PricewaterhouseCoopers SA

Mario Cao Antonio Attanasio

Lugano-Paradiso, 16 April 2004

Financial statements Hupac Ltd

Income statement 2003 and 2002

Amounts in 1 000 CHF	2003	2002
Income from supplies and services	44 672	43 858
Cost of services	(1 310)	(1 096)
Gross profit	43 362	42 762
General expenses	(1 075)	(1 447)
Depreciation of tangible fixed assets	(30 487)	(34 688)
Amortisation of intangible fixed assets	(46)	(23)
Provision and value adjustments	(4 412)	(179)
Gains on disposal of fixed assets	176	397
Losses on disposal of fixed assets	(77)	(2)
Ordinary operating profit before financial items	7 441	6 820
Financial income	504	573
Financial expenses	(1 745)	(2 268)
Foreign exchange differences	(48)	0
Ordinary operating profit	6 152	5 125
Extraordinary income	26	164
Extraordinary expenses	(3)	0
Profit before taxes	6 175	5 289
Taxes	(1 395)	(1 235)
Profit for the year	4 780	4 054

Notes to the income statement

The item *Income from supplies and* services contains income from the hiring out of assets as well as from the granting of licences for the use of Hupac Ltd brands. The increase of CHF 0.814m can be attributed to the hiring out of a larger rolling stock and to the adjustment of licence fees.

Costs of services rose slightly compared to the previous year. Especially the expenses for insurance, which have increased again, must be mentioned here. After deduction of Costs of services, Gross profit in 2003 was exactly CHF 0.6m higher than in the year before.

In comparison with 2002, General expenses could be reduced by

CHF 0.372m. Mainly responsible for this was a lowering of administrative and advertisement costs.

Depreciation of tangible fixed assets decreased by CHF 4.201m. This is due to the fact that less rolling stock was delivered in 2003 than in the year before. Within the framework of the promotion of trade and industry, higher depreciation rates can be used for investments made in the reporting period.

Provisions and value adjustments consisted mainly of adjustments on investments and a provision for operational risks. After taking into account gains and losses from the sale of fixed assets, the Ordinary operating

profit before financial items was CHF 7.441m.

Due to the lower liquidity in the reporting year, the *Financial income* decreased to CHF 0.504m in relation to the previous year.

In 2003 there was a pleasant development of the *Financial expenses*, mainly due to repayments of bank loans made in the course of the year.

After consideration of the negligible extraordinary items of the year 2003, Hupac Ltd shows a *Profit before* taxes of CHF 6.175m. After deduction of *Taxes* of CHF 1.4m, *Profit for the* year 2003 was CHF 4.78m.

Balance sheet at 31 December 2003 and 2002

Amounts in 1 000 CHF	31.12.2003	31.12.2002	Amounts in 1 000 CHF	31.12.2003	31.12.2002
ASSETS			LIABILITIES AND SHAREHOL	.DERS' EQ	UITY
CURRENT ASSETS			LIABILITIES		
			Short-term liabilities		
			Payables from supplies		
			and services	726	5 180
			- third parties	654	4 467
			group companies	0	38
			- shareholders	72	675
			Short-term loans from third parties	6 649	27 000
			Other short-term debt	799	140
			- third parties	799	140
			Accrued expenses and		
Cash and cash equivalents	2 500	343	short-term provisions	5 252	4 562
Receivables from supplies			Total short-term liabilities	13 426	36 882
and services	7 033	4 208			
- third parties	736	975	Long-term liabilities		
- group companies	5 853	3 233	Long-term debt	61 683	65 183
- shareholders	444	0	- third parties	49 000	52 500
Other receivables	315	2 576	- group companies	12 683	12 683
- third parties	315	2 576	Long-term provisions	16 039	13 639
Prepayments and accrued income	1 078	286	Total long-term liabilities	77 722	78 822
Total current assets	10 926	7 413	Total liabilities	91 148	115 704
FIXED ASSETS			SHAREHOLDERS' EQUITY		
Financial fixed assets	33 043	42 312	Share capital	20 000	20 000
- Investments	27 294	29 188	General reserve	4 442	4 179
- Loans	5 747	13 122	Statutory reserves	15 300	13 000
- Other financial fixed assets	2	2	Retained earnings	5 054	4 437
Tangible fixed assets	91 886	107 539	- Profit carried forward	274	383
Intangible fixed assets	89	56	- Profit for the year	4 780	4 054
Total fixed assets	125 018	149 907	Total shareholders' equity	44 796	41 616
			Total liabilities and		
Total assets	135 944	157 320	shareholders' equity	135 944	157 320

Notes to the balance sheet

Total current assets rose to almost CHF 11m, which was mainly due to the increased Cash and cash equivalents at the end of the year and the increase of Receivables from Group companies.

Responsible for the reduction of Financial fixed assets were adjustments on Investments and particularly a reduction of Loans - for financing operations of Group companies. Compared with the year 2002, the book value of the *Tangible fixed* assets decreased by approximately CHF 15.7m. In the reporting year 2003 the depreciation exceeded the investment amount.

Thus the balance sheet total of Hupac Ltd decreased in 2003 to approximately CHF 136m.

On the liability side the Short-term liabilities decreased to approximately

CHF 13.4m mainly due to the reduction of *Short-term loans from third* parties (banks), while the *Long-term debt capital* decreased only slightly compared with the year before.

The *Total equity* of almost CHF 44.8m corresponds to an equity ratio of approximately 33%. This is a clear improvement in relation to the year before.

Notes to the financial statements 2003

1. Business activity of Hupac Ltd

With effect from 1 January 2000, parent company Hupac Ltd relinquished the entire organization and operation of intermodal transport services in favour of its new subsidiary, Hupac Intermodal Ltd which was formed on 24 November 1999. As from 2000, the business activity of Hupac Ltd has been chiefly concerned with asset management. Worth particular mention in this connection are the hiring out of assets and the granting of licences for the exploitation of Hupac Ltd brands to Hupac Intermodal Ltd. Likewise Hupac Ltd continues to carry out all activities relating to its subsidiary companies.

2. Notes in accordance with article 663b of the Swiss Code of Obligations

Amounts in 1 000 CHF			31.12.2003	31	1.12.2002
2.1 Guarantees and assets pledged in favour of third parties			13 249		17 721
2.2 Leasing commitments not recorde	d in the balance sheet		247		731
The item includes all future commi- leasing contracts, including interes	o o				
2.3 Fire insurance value of tangible fixe	ed assets		88 880		81 928
2.4 Significant investments in subsidiar	v companies				
Company	Business activity	Registe	ered capital	Share of ca	apital as %
			in 1 000	31.12.2003	31.12.2002
Hupac Intermodal Ltd, Chiasso	Traffic Management/				
	Terminal Management	CHF	250	100.00	100.00
Hupac SpA, Milan	Terminal Management/				
	Railway operating	EUR	2 040	93.93	93.93
Sub-interests of Hupac SpA, Milan:					
- Fidia SpA, Oleggio	Terminal management/Warehousing	EUR	260	3.00	3.00
Hupac GmbH, Singen	Terminal Management/				
	Railway operating	EUR	210	100.00	100.00
Termi Ltd, Chiasso	Terminal Engineering/				
	Estate Management	CHF	500	80.00	80.00
Sub-interests of Termi Ltd, Chiasso:					
- Termi SpA, Busto Arsizio	Terminal Engineering/Estate Management	EUR	2 000	95.00	95.00
Termi SpA, Busto Arsizio	Terminal Engineering/	ELID	2.000	F 00	Г 00
Fidio CnA Ologgia	Estate Management	EUR	2 000	5.00	5.00
Fidia SpA, Oleggio	Terminal Management/Warehousing Traffic Management/	EUR	260	97.00	97.00
Hupac Intermodal NV, Rotterdam	Terminal Management	EUR	200	100.00	100.00
Terminal Singen TSG GmbH, Singe		EUR	260	50.00	50.00
Cemat SpA, Milan	Traffic Management/Terminal Management		7 000	34.26	34.26
D & L Cargo NV, Boom	Railway operating	EUR	177	40.00	40.00
RAlpin AG, Bern			300	30.00	30.00
	Traffic Management/Terminal Managemen		250	25.00	25.00
The state of the s	S-Rail Europe SRE GmbH, Singen Railway operating		1 200	30.00	30.00
SWE-KUITINI AD, HEISINGNOIG	SWE-Kombi AB, Helsingborg Traffic Management/Terminal Management			30.00	30.00

3. Shareholders' equity movements

Amouts in 1 000 CHF	Share	General	Statutory	Retained	Total
	capital	reserve	reserves	earnings	
Balance at 1 January 2002	20 000	3 890	10 500	4 772	39 162
Dividends				(1 600)	(1 600)
Transfer to the general legal reserve		289		(289)	0
Transfer to the statutory reserves			2 500	(2 500)	0
Profit for the year				4 054	4 054_
Balance at 31 December 2002	20 000	4 179	13 000	4 437	41 616
Dividends				(1 600)	(1 600)
Transfer to the general legal reserve		263		(263)	0
Transfer to the statutory reserves			2 300	(2 300)	0
Profit for the year				4 780	4 780
Balance at 31 December 2003	20 000	4 442	15 300	5 054	44 796

4. Other notes

Certain financial statement classifications have been changed compared to the previous year's presentation. The comparative figures in these financial statements have therefore been re-classified to conform with the new presentation.

Proposal for the distribution of retained earnings

		2003
Profit carried forward	CHF	273 858
Profit for the year	CHF	4 780 062
Retained earnings at the disposal of the General Meeting	CHF	5 053 920
Proposal of the Board of Directors:		
Dividends	CHF	1 600 000
Transfer to the general reserve	CHF	60 000
Transfer to the statutory reserves	CHF	3 000 000
To be carried forward	CHF	393 920
	CHF	5 053 920

Report of the Statutory Auditors to the General Meeting on the Financial Statements 2003

As statutory auditors, we have audited the accounting records and the financial statements (balance sheet, income statement and notes) of Hupac SA for the year ended 31.12.2003.

These financial statements are the responsibility of the board of directors. Our responsibility is to express an opinion on these financial statements based on our audit. We confirm that we meet the legal requirements concerning professional qualification and independence.

Our audit was conducted in accordance with auditing standards promulga-

ted by the Swiss profession, which require that an audit be planned and performed to obtain reasonable assurance about whether the financial statements are free from material misstatement. We have examined on a test basis evidence supporting the amounts and disclosures in the financial statements. We have also assessed the accounting principles used, significant estimates made and the overall financial statement presentation. We believe that our audit provides a reasonable basis for our opinion

In our opinion, the accounting records and financial statements and

the proposed appropriation of available earnings comply with Swiss law and the company's articles of incorporation.

We recommend that the financial statements submitted to you be approved.

PricewaterhouseCoopers SA

Mario Cao Antonio Attanasio

Lugano-Paradiso, 16 April 2004



Hupac SA Viale R. Manzoni 6 CH-6830 Chiasso Tel. +41 91 6952800 Fax +41 91 6952801 E-mail info@hupac.ch www.hupac.com

